Scandi Squares Table Runner Quilt Size 12" x 48"

Designed by Hilary Gooding for Makower UK









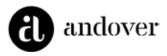






makower uk The Henley Studio

118 Greys Road, Henley-on-Thames, Oxon RG9 1QW. Tel: +44(0)1491 579727 e-mail info@makoweruk.com www.makoweruk.com



Scandi Squares Table Runner

Quilt Size 12" x 48" Designed by Hilary Gooding

Fabric	Quantity	List of segments to cut	Position
Hearts red 1295-R	Fat Quarter	Two 2" x 3½" Two 2" x 6½"	Block #2
		Four 1½" x 4½" Four 1½" x 2½"	Block #4
		Two 1½" x 6½" Two 1½" x 4½"	Block #6
		Six 1¼" x 3½" Six 1¼" x 2"	Blocks #9, #18 and #20
		One 2" square	Block #10
Scatter red 1294-R	Fat Quarter	Two 2" x 3½" Two 2" x 6½"	Block #1
		Two 1½" x 6½" Two 1½" x 4½"	Block #3
		Two 2" squares	Blocks #15 and #22
		One 2 ¹ / ₂ " square	Block #7
		Six 1¼" x 3½" Six 1¼" x 2"	Blocks #13, #16 and #21
Stars red 1297-R6	Fat Eighth	Two 1½" x 4½" Two 1½" x 2½"	Block #5
		One 2 ¹ / ₂ " square	Block #6
		Two 1½" x 6½" Two 1½" x 4½"	Block #7
		Four 1¼" x 3½" Four 1¼" x 2"	Block #11 and #14
		One 2" square	Block #19
Reindeer red 1296-R	Fat Quarter	Four 1½" x 4½" Four 1½" x 2½"	Blocks #3 and #8
		Two 6½" squares	Blocks #23 and #24
		Six 1¼" x 3½" Six 1¼"x 2"	Blocks #10, #12, #17
Reindeer taupe 1296-S	Fat Quarter	Two 2" x 9½" Two 2" x 6½"	Block #1
		One 2 ¹ / ₂ " square	Block #5
		Two 1½" x 4½" Two 1½" x 2½"	Block #6
		Four 1¼" x 3½" Four 1¼" x 2"	Blocks #15 and #19
		One 2" square	Block #16

Fabric	Quantity	List of segments to cut	Position
Stars taupe 1297-S7	Fat Quarter	Two 2" x 9½" Two 2" x 6½"	Block #2
		Two 2 ¹ / ₂ " squares	Blocks #3 and #8
		Two 1½" x 6½" Two 1½" x 4½"	Block #4
		Three 2" squares	Blocks #9, #12 and #21
Scatter taupe 1294-S7	Fat Eighth	One 3 ¹ / ₂ " square	Block #2
		One 21/2" square	Block #4
		Two 1½" x 6½" Two 1½" x 4½"	Block #8
		Two 2" squares	Blocks #18 and #20
Hearts taupe 1295-S	Fat Eighth	One 3 ¹ / ₂ " square	Block #1
1200-0		Two 1½" x 6½" Two 1½" x 4½"	Block #5
		Two 1½" x 4¼" Two 1½" x 2½"	Block #7
		Three 2" squares	Blocks #11, #13 and #17
		Two 1¼" x 3½" Two 1¼" x 2"	Block #22
Silhouette red 1293-R	4 ¼ yd	Cut three strips each 2" wide parallel to the selvage	Binding
		Cut a strip 15" wide parallel to the selvage	Backing

Sewing Instructions


All seams allowances are 1/4"

Wherever possible press seam allowances under the darker fabric.

- 1. Follow the cutting list and gather the segments needed for each block together and keep them separately. Check the fabrics against the photograph on the cover.
- 2. Courthouse Step Blocks. Sew the 'steps' (segments) on in pairs to opposite sides of the centre square one round at a time. Complete the 22 pieced blocks.

TIPS: Cutting the segments accurately and then sewing a seam which is a tiny bit under an exact ¹/₄" will help to create blocks which lay flat and fit together beautifully. The reason for recommending a seam allowance a fraction/thread under the exact ¹/₄" line is to make allowances for the fabric being folded over and for the thickness of the thread.

Press your seams after each segment is attached. Never sew across a seam that hasn't been pressed.



Layout of blocks

Assembling the Quilt

- 1. When you have sewn all 22 blocks and pressed them carefully, lay them out as shown in the diagram on the left.
- 2. Sew the blocks together in groups. For instance: sew Blocks #9, #10 and #11 together and then sew them to Block #1.
- 3. Sew the groups together. Press well.

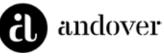
Quilting

- 1. Lay out the backing fabric on a flat smooth surface with the wrong side facing up. Spread out the batting on top, smoothing the wrinkles and bumps.
- 2. Place the quilt top over the batting.
- 3. Quilt using your favourite method by hand or machine.
- 4. Trim back any excess backing and batting to the edge of your quilt top.
- 5. Sew the binding strips into one long strip using mitred seams. Fold in half along the length of the strip with wrong sides together. Press.
- 6. Sew the binding to the top of the quilt mitring the corners.
- 7. Turn the binding over to the back and hand stitch in place.

Congratulations. You have made a very special Scandinavian table runner.



Scandi Christmas available from makoweruk +44(0)1491 579727



www.makoweruk.com https://www.facebook.com/pages/Makower-UK



FREE patterns available to download from www.makoweruk.com